JF011E-FC (Flow Control Valve Repair) Prevents-Corrects-Reduces

No Movement, Falls out of gear at idle, Shudder with throttle. Limp-in with pressure codes set.

Note: Complaints of "Surging" or "Bumping" in and out of gear but still operating is usually a very profitable repair with this product.

"Tow-in's" most often require hard part replacement or a trans.

Fits: JF011E / RE0F10A / F1CJA Nissan

07-13 Altima 2.5L 07-14 Rogue 2.5L 07-12 Sentra 2.0L 2.5L

Mitsubishi

08-14 Lancer 1.8L 2.0L 2.4L 08-14 Outlander 2.0L 2.4L 13-14 Outlander Sport 2.0L 2.4L

Jeep/Dodge

07-14 Compass/Patriot 2.0L 2.4L 06-12 Caliber 2.0L 2.4L



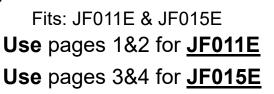
al spring & valve.

Step 1


Remove Hex Plug, spring and old flow valve. Install New TransGo[©] Flow valve Bushing, Flow Valve and Orange Spring provided! Smile! It's better than new!

This "Drop-In" fix saves the pump body, some cash and your sanity. No need to replace the body! You're going to love it!










JF011E OE Pump Assembly (For Reference Only)



JF011E-FC (Flow Control Valve Repair)

Prevents-Corrects-Reduces

No Movement, Falls out of gear at idle, Shudder with throttle. Limp-in with pressure codes set.

Note: Complaints of "Surging" or "Bumping" in and out of gear but still operating is usually a very profitable repair with this product.

"Tow-in's" most often require hard part replacement or a trans.

Fits: JF015E / RE0F11A

Nissan 2011-2014 Juke 2012-2014 Sentra, Versa

Mitsubushi

2013-2015 Lancer 2014-2015 Mirage

Suzuki

2011-12 Swift


Chevrolet

2013-2014 Spark




Fits: JF011E & JF015E Use pages 1&2 for JF011E Use pages 3&4 for JF015E

Step 1 Remove Hex Plug, spring and old flow valve. Install New TransGo® Flow valve Bushing, Flow Valve and Orange Spring provided! Smile! It's better than new!



JF015E OE Pump Assembly (For Reference Only)



ID Dot on